











DATACENTER

Multi Sentry



1:1 3:1 10-20 kVA

3:3 10-120 kVA







USB plug

SmartGrid ready



Supercaps UPS





Energy

Service

HIGHLIGHTS

- Complete range 10-120 kVA
- Small footprint
- High efficiency up to 96.5%
- Zero impact source
- Flexibility of use
- Advanced communications

The Multi Sentry series is ideal for protecting data centres and telecommunications systems, IT networks and critical systems in general, where the risks connected with poor energy supply can compromise the continuity of activities and services.

The Multi Sentry series is available in 10-12-15-20 kVA models with three-phase/ single-phase input and single-phase output, and 10-12-15-20-30-40-60-80-100-120 kVA models with three-phase input and output and on-line double conversion technology in accordance with VFI-SS-111 classification (as set out in standard IEC EN 62040-3).

Multi Sentry is designed and built using state-of-the-art technology and components. It is controlled by a DSP (Digital Signal Processor) microprocessor, to provide maximum protection to the powered loads with no impact on downstream systems, and optimised energy savings.

Its highly flexible design allows full compatibility with both three-phase and single-phase power supplies, thus eliminating problems in connecting the UPS to the system.

Zero impact source

Multi Sentry solves installation problems in systems where the power supply has limited



power available, where the UPS is supported by a generator or where there are compatibility problems with loads that generate harmonic currents; Multi Sentry has a zero impact on its power source, whether this is the mains power supply or a generator:

- input current distortion < 3%
- input power factor 0.99
- power walk-in function that ensures progressive rectifier start up
- start-up delay function, to restart the rectifiers when mains power is restored if there are several UPS in the system.

In addition, Multi Sentry plays a filtering and power factor correction role in the power network upstream of the UPS, as it eliminates harmonic components and reactive power generated by the power utilities.

High output

State-of-the-art three-level NPC inverters are used to achieve an operating efficiency of 96.5%. This technology halves (50%) the energy dissipated in a year by traditional UPS, with an efficiency level of 92%. Its exceptional performance makes it possible to recover the capital investment cost in less than three years of operation.

Battery care system

Proper battery care is critical to ensuring correct UPS operation in emergency conditions. The Riello UPS battery care system consists of a series of features and capabilities to optimise battery management and obtain the best performance and operating life possible.

Battery recharging: Multi Sentry is suitable for use with hermetically sealed lead-acid (VRLA), AGM and GEL batteries and Open Vent and Nickel Cadmium batteries.

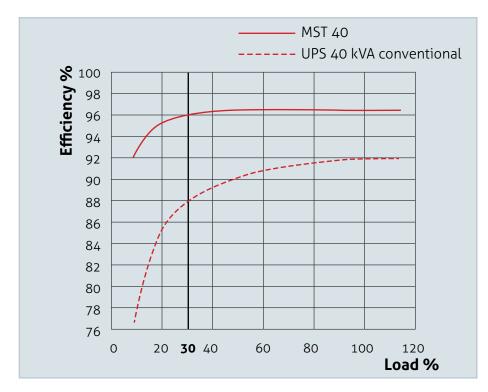
Depending on the battery type, different charging methods are available:

- One-level voltage recharge, typically used for widely available VRLA AGM batteries
- Two-level voltage recharge according to IU specification
- Charge blocking system to reduce electrolyte consumption and lengthen the life of VRLA batteries.

Recharge voltage compensation based on temperature in order to prevent excessive battery charges or overheating.

Battery tests to diagnose in advance any reduction in performance or problems with the batteries.

Deep discharge protection: during extended low-load discharges, the end-of-discharge voltage is increased - as recommended by battery manufacturers - to prevent damage or reduced battery performance.



Ripple current: recharge ripple current (residual AC component) is one of the main causes of reduced reliability and battery life. Using a high frequency battery charger, Multi Sentry reduces this value to negligible levels, prolonging battery life and maintaining high performance over a long period of time.

Wide voltage range: the rectifier is designed to operate within a wide input voltage range (up to - 40% at half load), reducing the need for battery discharge and thus helping to extend battery life.

Maximum reliability and availability

Distributed parallel configuration of up to 6 units per redundant (N+1) or power parallel

system. The UPS continue to operate in parallel even if the connection cable is interrupted (Closed Loop).

Low running costs

Advanced technology and use of high performance components, allows Multi Sentry to provide exceptional performance and efficiency, with a compact size:

- the smallest overall footprint is only 0.26 sqm for Multi Sentry 20 kVA with batteries
- the type of input stage (IGBT rectifier)
 ensures an input power factor close to 1
 with low current distortion, avoiding the
 need for bulky and expensive filters
- output power factor of 0.9 providing up to 15% more active power than a traditional UPS, guaranteeing a greater margin when



sizing UPS for potential future load increases

Flexibility

With its flexible configuration, performance, accessories and options, Multi Sentry is suitable for use in a wide range of applications:

- suitable for powering capacitive loads, such as blade servers, without any reduction in active power from 0.9 lead to 0.9 lag
- On-line, Eco, Smart Active and Stand By Off operating modes - compatible with centralised power systems (CSS) applications.
- frequency converter mode
- configurable EnergyShare sockets to preserve

(% PA UPS) P CAPACITIVE 100 80 cosfi 0.9 60 e.g.: 10 kVA UPS supplies 9 kW load 40 cosfi 1 20 e.g.: 10 kVA UPS supplies 9 kW load % PA 0 (% P UPS) P 20 cosfi 0.9 40 e.g.: 10 kVA UPS supplies 9 kW load 60 80 INDUCTIVE 100 (% PA UPS) P

runtime for the most critical loads or to be activated only when mains power fails

- Cold Start to switch on the UPS even when there is no mains power present
- MST/MSM version: cabinet (1320 x 440 x 850mm HxWxD) for optimised solutions when medium to long-term runtimes are required.
- optional temperature sensor for external battery cabinets, to assist recharge voltage compensation
- high power battery chargers to optimise charge time in the event of long runtimes
- optional dual input mains power supply
- · isolation transformers for modifying the



neutral earthing (separate power sources), or for galvanic isolation between the input and output

- 220 V three-phase IN/OUT version and 50/60 Hz frequency for 10-40 kVA power ratings
- different sized battery cabinets and capacities, for extended runtimes
- with the MST 60-100 the UPS can be raised up to 25 cm from the ground to allow the cables to pass more freely to/ from the UPS terminal board.

Advanced communications

Multi Sentry is equipped with a back-lit graphic display (240x128 pixels) providing UPS information, measurements, operating states and alarms in different languages. It can also display wave forms and voltage/current forms.



MST 60-100 with Socle box (h: 1850 mm)

The default screen displays UPS status, graphically indicating the status of the various assemblies (rectifier, batteries, inverter, bypass).

- Advanced multi-platform communications for all operating systems and network environments: PowerShield³ monitoring and shutdown software included for Windows operating systems 8, 7, 2008, Vista, 2003, XP, Linux, Mac OS X, Sun Solaris, Linux, VMWare ESX and other Unix operating systems
- Compatible with TeleNetGuard remote monitoring service
- RS232 serial and USB ports
- 3 slots for the installation of optional communications accessories such as



Multi Sentry Compact (MCM/MCT)

network adapters, potential free contacts, etc.

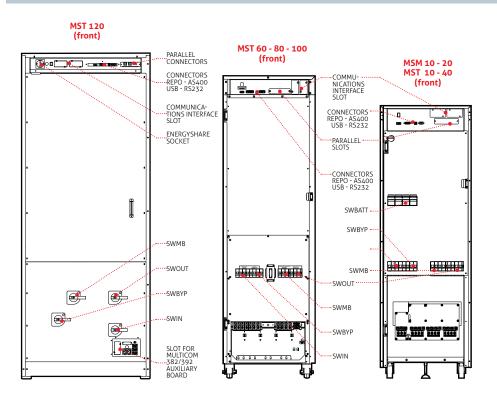
- REPO Remote Emergency Power Off for switching off the UPS via a remote emergency button
- Input for the connection of the auxiliary contact of an external manual bypass
- Input for synchronisation from an external source
- Graphic display panel for remote connection.

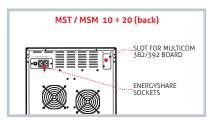


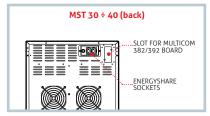
BATTERY BOX

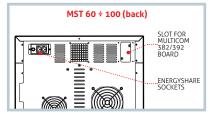
MODELS	BB 1320 480-T4 / BB 1320 480-T5 BB 1320 480-T2 / AB 1320 480-T5	BB 1600 480-S5 / AB 1600 480-S5	BB 1900 480-V6 / BB 1900 480-V7 BB 1900 480-V8 / BB 1900 480-V9 AB 1900 480-V9			
UPS MODELS	up to 60 kVA	up to 80 kVA	up to 120 kVA			
Dimensions (mm)	1320	1600	0061			

DETAILS









OPTIONS

SOFTWARE

JOI I WAILE
PowerShield ³
PowerNetGuard
ACCESSORIES
NETMAN 101 PLUS
NETMAN 102 PLUS
NETMAN 202 PLUS
MULTICOM 301
MULTICOM 302
MULTICOM 351

MULTICOM 352
MULTICOM 372
MULTICOM 382
MULTICOM 401
MULTI I/O
Interface kit AS400
MULTIPANEL
RTG 100
56K Modem
GSM Modem
MBB 100 A

PRODUCT ACCESSORIES	
Battery temperature sensor	
Powerful battery charger	
Programmable relay board MULTICOM 392	
UPS with internal isolation transformers (10-40 kVA)	
UPS 220 V IN/OUT	
IP rating IP31/IP42	
Socle Box for MST 60-100	
Energyshare sockets	



MODELS	MCM/MSM 10 BAT	MCM/MSM 12 BAT	MCM/MSM 15 BAT	MCM/MSM 20 BAT				
INPUT								
Nominal voltage	380-40	00-415 Vac three-phase + N	 ' 220-230-240 Vac single-ph	ase + N				
Nominal frequency	50/60 Hz							
Frequency tolerance	40 - 72 Hz							
Power factor at full load	0.99							
	THDI ≤ 3%							
BYPASS				,				
	220-230-240 Vac single-phase + N							
	1							
/oltage tolerance	 180 - 264 V (selectable)							
lominal frequency		50 or 60 Hz	(selectable)					
requency tolerance		±5 (sel	ectable)					
DUTPUT -				'				
	10	12	15	20				
active power (kW)	9	10.8	13.5	18				
Power factor	0.9							
Number of phases			1					
Nominal voltage (V)	220-230-240 Vac single-phase + N (selectable)							
Static variation	± 1%							
Dynamic variation		± 3	3%					
Crest factor	3 : 1 lpeak/lrms							
/oltage distortion	≤ 1% with linear load / ≤ 3% with non-linear load							
requency	50/60 Hz							
Frequency stability during pattery operation	0.01%							
Overload at Pf 0.8	115% unlir	mited, 125% for 10 minutes,	150% for 1 minute, 168% fo	or 5 seconds				
BATTERIES								
Гуре		VRLA AGM/GEL/NiC	Id/Li-ion/Supercaps					
Recharge time		6 h	ours					
NFO FOR INSTALLATION								
Weight without batteries (kg) (MCM/MSM)	80/105	82/110	90/115	95/120				
Dimensions (WxDxH) (mm)	320	x 840 x 930 (MCM version) /	440 x 850 x 1320 (MSM ve	rsion)				
Communications		3 slots for communication	ns interface / USB / RS232					
Operating temperature	0 °C / +40 °C							
Relative humidity	90% non-condensing							
Colour	Dark grey RAL 7016							
Noise level at 1 m	< 52 dBA							
P rating	IP20							
Smart Active efficiency	up to 98%							
Standards	European Directives: L V 2006/95/CE low voltage Directive EMC 2004/108/CE electromagnetic compatibility Directive Standards: Safety IEC EN 62040-1; EMC IEC EN 62040-2 C2 Classification in accordance with IEC 62040-3 (Voltage Frequency Independent) VFI - SS - 111							
Moving the UPS	castors							

 $^{^{}m BAT}$ Also available with internal batteries



MODELS	MCT/MST 10 BAT	MCT/MST 12 BAT	MCT/MST 15 BAT	MCT/MST 20 BAT	MST 30 BAT	MST 40 BAT	MST 60	MST 80	MST 100	MST 120
INPUT	-				I		I	l	1	
Nominal voltage	380-400-415 Vac three-phase + N									
Nominal frequency					50/6	0 Hz				
Frequency tolerance	40 - 72 Hz									
Power factor at full load	0.99									
Current distortion	THDI ≤ 3%									
BYPASS										
Nominal voltage	380-400-415 Vac three-phase + N									
Number of phases	3 + N									
Voltage tolerance	180 - 264 V (selectable)									
Nominal frequency	-				50 or 60 Hz	(selectable	•)			
Frequency tolerance	±5 (selectable)									
ОИТРИТ										
Nominal power (kVA)	10	12	15	20	30	40	60	80	100	120
Active power (kW)	9	10.8	13.5	18	27	36	54	72	90	108
Power factor					0	.9				
Number of phases	3 + N									
Nominal voltage	380-400-415 Vac three-phase + N (selectable)									
Static variation					± 1	۱%				
Dynamic variation	± 3%									
Crest factor	3:1 peak/Irms									
Voltage distortion	≤ 1% with linear load / ≤ 3% with non-linear load									
Frequency	50/60 Hz									
Frequency stability during battery operation	0.01%									
Overload at Pf 0.8		115%	unlimited,	125% for 1	0 minutes,	150% for 1	. minute, 16	8% for 5 s	econds	
BATTERIES										
Туре				VRLA AC	GM/GEL/NiC	d/Li-ion/Su	ipercaps			
Recharge time	6 hours									
INFO FOR INSTALLATION										
Weight without batteries (kg) (MCT/MST)	80/105	82/110	90/115	95/120	135	145	190	200	220	380
Dimensions (WxDxH) (mm)	320 x 840 x 930 (MCT version) 440 x 850 x 1320 (MST version)				440 x 85	0 x 1320	50	0 x 850 x 1	600	750 x 855 x 1900
Communications			3	slots for cor	mmunicatio	ns interface	/ USB / RS2	232		
Operating temperature	0 °C / +40 °C									
Relative humidity	90% non-condensing									
Colour	Dark grey RAL 7016									
Noise level at 1 m	< 52 dBA			< 48	dBA	< 56	dBA	< 58 dBA	< 70 dBA	
IP rating	IP20									
Smart Active efficiency	up to 99%									
Standards	European Directives: L V 2006/95/CE low voltage Directive EMC 2004/108/CE electromagnetic compatibility Directive Standards: Safety IEC EN 62040-1; EMC IEC EN 62040-2 C2 Classification in accordance with IEC 62040-3 (Voltage Frequency Independent) VFI - SS - 111									
Moving the UPS				castors (10	- 100 kVA)	/ transpalle	et (120 kVA)			

BAT Also available with internal batteries

